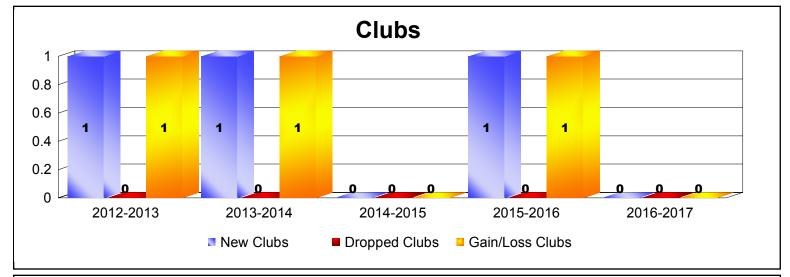
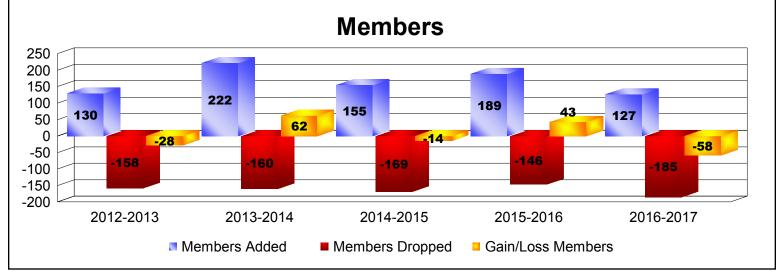
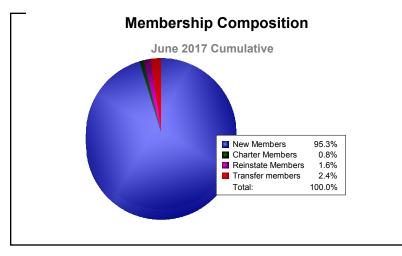
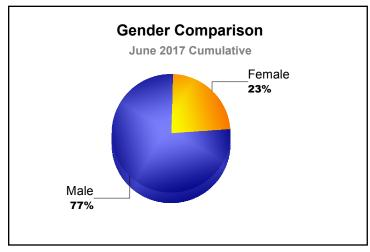
District 5M 1 As of June 2017 Cumulative

Year	New Clubs	Dropped Clubs	Gain/ Loss Clubs	New Members	Charter Members	Reinstate Members	Transfer Members	Total Member Added	Total Members Dropped	Gain/ Loss Members
2012-2013	1	0	1	89	29	5	7	130	-158	-28
2013-2014	1	0	1	181	30	2	9	222	-160	62
2014-2015	0	0	0	146	0	5	4	155	-169	-14
2015-2016	1	0	1	154	27	1	7	189	-146	43
2016-2017	0	0	0	121	1	2	3	127	-185	-58
Average	1	0	1	138	17	3	6	165	-164	1









MBR0065 Page 1 of 1 7/21/2017 12:48:11PM